Advisory: POST OFFICE BOX CHANGE

Effective immediately, Crosstex International is using a new Post Office box.

THIS CHANGE WILL AFFECT MAIL-IN SPORE TEST CLIENTS.

Customers who still have a supply of envelopes with the old PO Box number must follow one of the two following procedures to update your address information:

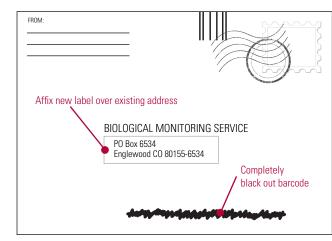
GET NEW LABELS

Call Crosstex Customer Care at 800-819-3336 or email customercare@crosstex.com to order complimentary updated address labels to place over the existing address. Be sure to specify whether you have postage-paid or postage-required envelopes.

Use a black permanent marker or correction tape/fluid to COMPLETELY CONCEAL the bar code on the front of your envelopes. Pen or pencil will NOT work ----- USPS scanners can read through them.



Englewood, CO 80155-4758



PREVIOUS: PO Box 4758 Englewood, CO 80155-9949



-0R-

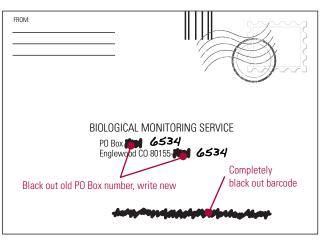
CORRECT YOUR OWN

Use a black permanent marker or correction tape/fluid to COMPLETELY CONCEAL the original address and bar code on your envelope, and write in the new box number.

Pen or pencil will NOT work — USPS scanners can read through them.


NEW: PO Box 6534

Englewood, CO 80155-6534



NEW: PO Box 6534

Englewood, CO 80155-9504



For your convenience you can request new address labels from Crosstex Customer Care at: 800-819-3336 or email customercare@crosstex.com.

Before submitting a request, count the amount of envelopes remaining in your box.

Please specify if you have postage paid or non-postage paid envelopes.

After November 2015 the USPS will stop forwarding any test envelopes with the wrong PO Box and zip code.



POSTAGE PAID